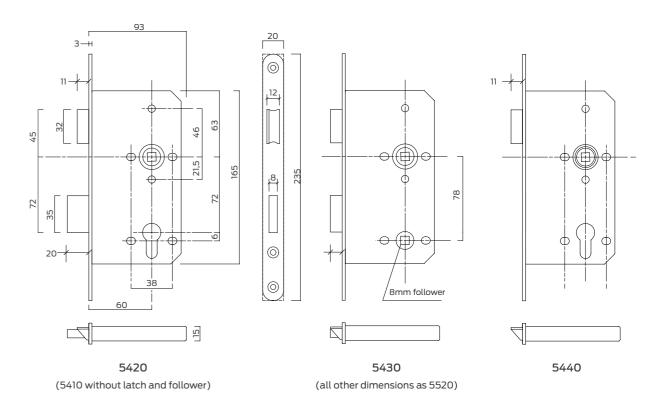
Briton Mortice Lockcases



5400 Series - Euro Profile Mortice Lockcases







all dimensions are in mm

The Briton 5400 Series is a contract quality, euro profile cylinder mortice lockcase offering the most common range of functions.

The range is dimensionally compatible with the Briton 5500 and 5600 Series.

Performance Level 4.

Features & Benefits

- A Grade A AISI 430 stainless steel single piece forend and strike
- 60mm backset and 72mm centres [78mm bathroom centres]
- Quick reversible latch without the need to dismantle the lockcase.
- Satin nickel plated steel profile latch provides a smooth, quiet
- Smooth action ball bearing follower for 8mm spindle provides smooth lever operation and reduces wear
- Follower has 25° rotation.
- Positive follower angle (1°) reduces the effect of wear which can lead to lever droop
- Follower springing suitable for unsprung lever furniture and high frequency applications.
- Drill resistant heavy duty hardened deadbolt with 20mm throw on a double turn of the cylinder.
- Bolt through fixing holes to DIN 18251 at 38mm centres, making the lock compatible with most European hardware ranges.

Options

Radiused and square forends are available. Add suffix .R or .S to the product code.

Supplied with matching strike plate.

Finishes

Satin stainless steel and polished stainless steel.

Testing & Certification

CE marked to EN12209

Fire tested to EN1634 on timber doors to achieve a 2 hour fire rating, and 4 hour for steel doors.

Please note, when installing this product to a fire resisting timber door the lock must be fitted in conjunction with the intumescent protection to ensure the integrity of the door is maintained in a fire situation.

96 hour corrosion resistance.

Full Declaration of Performance available from our website at:

www.britondops.co.uk

















5400 Series - Euro Profile Mortice Lockcases



Deadlock - 5410.R & 5410.S

- Euro profile cylinder deadlock.
- For use on doors without lever furniture.
- 22mm deadbolt is thrown with a double turn of the cylinder*.





Sashlock - 5420.R & 5420.S

- Euro profile cylinder sashlock.
- For lockable doors with lever handles to retract latch.
- 22mm double throw deadbolt*.
- Cylinder to latch function will retract the deadbolt and latch.





Bathroom Lock - 5430.R & 5430.S

- Bathroom sashlock.
- For use on bathroom doors and those requiring a privacy function.
- Latch retracted by lever handles
- 10mm throw deadbolt thrown by thumbturn & emergency release (8mm turn follower).



$* \ \mathsf{Deadbolt} \ \mathsf{can} \ \mathsf{be} \ \mathsf{withdrawn} \ \mathsf{from} \ \mathsf{one} \ \mathsf{side} \ \mathsf{or} \ \mathsf{both} \ \mathsf{sides} \ \mathsf{depending} \ \mathsf{on} \ \mathsf{the} \ \mathsf{type} \ \mathsf{of} \ \mathsf{cylinder} \ \mathsf{selected}.$

Latch - 5440.R & 5440.S

- Mortice latch.
- Suitable for doors which do not require locking function.
- Lever operation of latchbolt only.

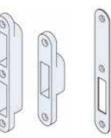


Series lockcases

A wide range of accessories to suit 5600, 5500 and 5400

Accessories

A full range of accessories, including box strikes, and full length strike plates is available to replace the standard strike supplied with the lockcase on 5600, 5500 and 5400 Series lockcases.



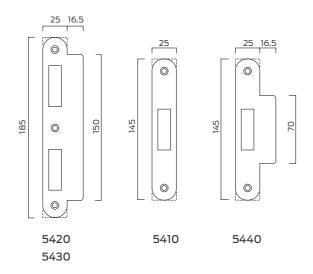


Product Ref:	Accessory	To Suit Lockcases	Finishes
5000.001	Heavy duty box strike for latch & bolt	5660; 5520; 5530; 5560; 5420; 5430	Black
5000.002	Heavy duty box strike for latch only	5650; 5540; 5550; 5440; 5555	Black
5000.009	Standard radius strike for sashlocks	5520; 5420	SS; PS; PB
5000.010	Standard square strike for sashlocks	5520; 5420	SS; PS; PB
5000.011	Standard radius strike for latches	5540; 5440	SS; PS; PB
5000.012	Standard square strike for latches	5540; 5440	SS; PS; PB
5000.013	Standard radius strike for deadlocks	5510; 5410	SS; PS; PB
5000.014	Standard square strike for deadlocks	5510; 5410	SS; PS; PB
5000.015	Full radius strike for deadlocks	5510; 5410; 5535	SS
5000.016	Full square strike for deadlocks	5510; 5410; 5535	SS
5000.017	Full radius strike for latches - RH	5650; 5540; 5550; 5440	SS
5000.018	Full square strike for latches - RH	5650; 5540; 5550; 5440	SS
5000.019	Full radius strike for latches - LH	5650; 5540; 5550; 5440	SS
5000.020	Full square strike for latches -LH	5650; 5540; 5550; 5440	SS
5000.021	Heavy duty box strike for bolt only	5510; 5410; 5535	Black
5000.022	Heavy duty box strike for sashlocks	5660; 5520; 5560; 5420	Black
5000.023	Heavy duty box strike for deadlocks	5510; 5410; 5535	Black

Product Ref:	Function/description	CE Classification	
5410	Euro profile cylinder deadlock	3M810F2BC00	
5420	Euro profile cylinder sashlock	3M810F2BC20	
5430	Bathroom lock - 8mm bathroom turn follower	3M810F-B020	
5540	Latch	3M810F-B020	
Add suffix .R or .S to product code for Radiused or Square forend and strike plate			
5500IP	Intumescent pack for use with all 5400 Series lockcases		
5400.013	Standard round strike plate for 5410 deadlock		
5400.014	Standard square strike plate for 5410 dealock		
5400.009	Standard round strike plate for 5420 sashlock and 5430 bathroom lock		
5400.010	Standard square strike plate for 5420 sashlock and 5430 bathroom lock		
5400.011	Standard round strike plate for 5440 latch		
5400.012	Standard square strike plate for 5440 latch		

Strike plates supplied as standard

all dimensions are in mm



www.allegion.co.uk