Briton Overhead Closers



2000 Series - Medium - Heavy Duty Closers

The Briton 2000 Series offers adjustable and fixed strength power sizes providing a comprehensive package of solutions to suit most door closing applications.

When the situation of use and the door size and weight is known, fixed strength closers provide an economic solution. With little on-site adjustment needed, installation is quick and trouble-free.

The adjustable power 2003V provides the flexibility to 'fine tune' the closing power of the door control in order to achieve the low 'opening forces' necessary to satisfy the requirements of Approved Document M of The Building Regulations and the guidance of BS 8300 in relation to The Equality Act (2010).



Adjustments: 1 - Closing power; 2 - Closing speed; 3 - Latch action; 4 - Backcheck

Reliable, fixed strength and adjustable power closers

Principal Features & Benefits

- A Cast aluminium body.
- Steel rack and pinion mechanism is heat treated for strength and durability.
- Forged, heat treated and ground steel piston for rugged durability.
- High quality hydraulic fluid with built-in temperature compensation ensures reliable performance without the need for seasonal adjustment
- Stylish flatform arm in finish to match door closer cover.
- The mechanism is safety valve protected to prolong the life of the closer against abuse and misuse.
- Precision needle roller bearings for optimum performance and efficiency.
- Classic fabricated cover conceals fixings and adjustment screws, reducing the risk of vandalism. Available in a range of architectural finishes with matching arms or track to complement a variety of door hardware ranges.
- Briton badge of authenticity.
- Accufit template increases the accuracy of installation and helps to reduce installation time



Briton 2003V power adjustment



Mechanical hold-open armset

Testing & Certification

CE marked to EN1154 - AD0013 (Briton 2003)

- AD0014 (Briton 2004)
- AD0015 (Briton 2003.T)
- AD0168 (Briotn 2003V)

Fire tested to EN1634 on timber doors to achieve a 2 hour fire rating. and 4 hours for metal doors.

Certifire Approved CF111

EPD certified

Full Declaration of Performance available from our website at:

www.britondops.co.uk













What's in the box?

- Closer Body
- **Body Cover**
- Tri-Pack Armset and Brackets
- Fixing Pack
- Installation Instructions

Briton Overhead Closers



2000 Series - Quick Selector

Product features		Product r	Product references		
EN Closer size	max. door size [width - weight]	2003	2003T	2003V	2004
1	750mm - 20kg			•	
2	850mm - 40kg			•	
3	950mm - 60kg	•	•	•	
4	1100mm - 80kg			•	•
5	1250mm - 100kg				
6	1400mm - 120kg				
CE marked		•	•	•	•
Fixed closing power EN size		3	3		4
Adjustable clos	ing power EN size			1 - 4	
Accufit installat	ion template	•	•	•	•
Maximum angle	e of opening (controlled closing)	180°	180°	180°	180°
Adjustable clos	ing speed & latch action	•			•
Adjustable back	kcheck				
Tri-pack armset	t	•		•	•
Mechanical hold-open facility					
Projecting arm	closer	•			•
Slide channel a	nd arm		•		
Cover variants available		C (classic)	C (classic)	C (classic)	C (classic)
Finishes		SSS; PSS; PBS	; SES + Powder Coa	ated Normbau Colour	s (see page 71)
Guarantee period		10yrs	10yrs	10yrs	10yrs
CE Classification		483113	483113	4 8 1-4 1 1 3	484113

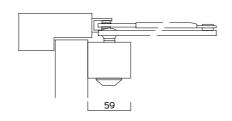
Feature as standard

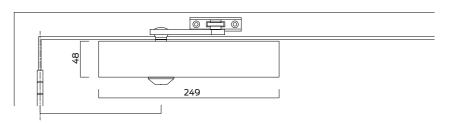
Available as an option

Product Ref:	Description	Cover Option	Finishes	
2003	Projecting arm closer - fixed power size EN 3	C cover		
2003.T	Slide track closer - fixed power size EN 3	C cover	SSS; PSS; PBS; SES + Normbau Colours	
2003V	Projecting arm closer - spring adjustable EN 1 - 4 - with adjustable backcheck	C cover		
2004	Projecting arm closer - fixed power size EN 4	C cover		

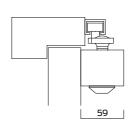
Product Ref:	Accessories & Parts	Finishes
2000.AP	Arm pack for Briton 2000 Series	SE; SS; PB +
2000.APH	Hold-open arm pack for 2000 Series	Normbau Colours
2110.BP	Backplate pack	SE
2110.BRK66	Fig. 66 bracket pack	BM; GE; SE; SS

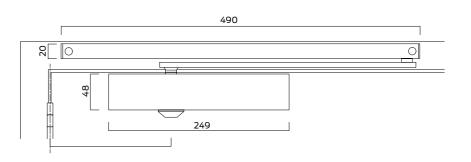
Closer with projecting arm & Classic cover



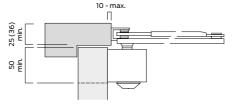


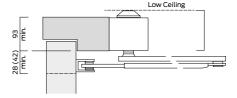
Closer with track arm & Classic cover

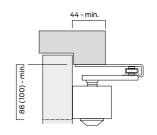


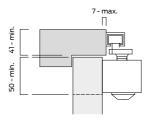


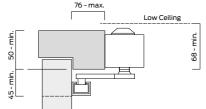
all dimensions are in mm

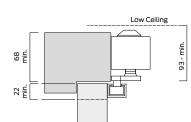












all dimensions are in mm

Dimensions in brackets are for hold-open armsets

43