

Computer SMART III fast

Smart Power Factor regulator for static capacitor banks



Description

Measurement with three current transformers guarantees an analogue reading of the company meter. The **Computer SMART III Fast** reactive energy regulator is the only regulator on the market that offers the possibility of using 3 measurement transformers in addition to the conventional method of measuring with a single current transformer, as well as providing the functions of an integral power analyzer and controlling residual leakage currents.

Computer SMART III Fast is a regulator that ensures excellent preventive maintenance by means of programming its alarms and the options for testing the capacitor status, offering maximum supervision and safety of your compensation unit.

Application

Computer Smart III fast it's the ideal solution to compensate installations with a variation of quick load, between 40 ms and 4 seconds, and/or large unbalances between phases, such as welding units, cranes, lifts and lifting units, smelters, hospitals, automotive industry or any other sector or unit that requires an efficient compensation of the power factor. The connection of 1 or 3 transformers makes computer SMART III Fast the perfect regulator in any installation, allowing the following:

- Changing from 1 to 3 transformers in the following cases:
 - Single-phase fast changing equipment
 - Example: Single-phase welding
- Replacing the regulator of any capacitor bank
- Perfect for installations with up to 4 objective cos φ, since it can adapt to any compensation need (different time periods).

Technical features

Voltage circuit	Power supply voltage	100520 Vac
voltage circuit		
	Tolerance	10%
	Consumption	815 VA (depending on the type)
	Frequency	5060 Hz
Measurement circuit	Measurement voltage	35520 Vac Ph-Ph 20300 Vac Ph-N
	Current measurement	x1 or x3 transformers/5 A or/1 A
Leakage current	Measurement range	I _{Δprim} = 10 mA1.5 A AC
	Current transformers	WGS series
Accuracy	Voltage and Current	0.5% ±1 digit
	Active power measurement	0.5% ±2 digit
Temperature measurement	Measurement range	080 °C
Output relay	No. of relays	2
	I _{max} (operation)	1 A
	U _{max} Open contacts	1 kV
	Maximum switching power	2500 VA
Digital outputs	No. of outputs	6
	Туре	OPTO-MOSFET
	U_{max} and I_{max} (operation)	24 Vdc/ 0,15 A
Digital outputs	No. of outputs	2
	Type	NPN transistor
	U_{max} and I_{max} (operation)	24 Vdc /50 mA
Digital inputs	No. of inputs	2
Alarms	No. of alarms	17, fully configurable
Communications	Port	RS-485
	Protocol	Modbus / RTU
Environmental features	Operating temperature	-10 °C+55 °C
	Relative humidity	595% without condensation
	Maximum altitude	2,000 m
Control system	PFC (Program that minimises the number of operations)	
Safety	Insulation	Category III Class II EN 61010-1
	Protection degree	IP31
	-	IP51 Front panel
Standards	UNE EN 61010:2010, UNE-EN 610 61000-6-2:2005, UNE-EN 6100-6	



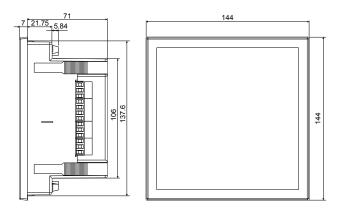
Computer SMART III fast

Smart Power Factor regulator for static capacitor banks

References

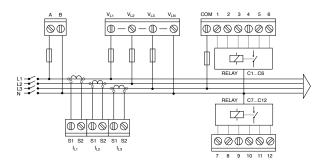
Туре	Code	No. Relays
Computer Smart III Fast 6	R13951	6
Computer Smart III Fast 12	R13962	12

Dimensions

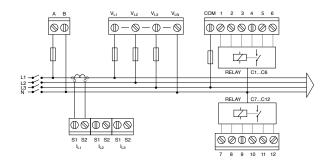


Connections

Connection of 3 phases + neutral 3 current transformers



Connection of 3 phases + neutral 1 current transformer



Connection of 2 phases + 1 current transformer

