



### 2" 1/2 VALVES

### SCREW CONNECTION AE1460B With Pilot Group

The classic 90° valve with female thread



#### PRODUCT CERTIFICATIONS STANDARD

CE OPZIONALI



### VALVE TECHNICAL FEATURES

Features	Values
In	2" 1/2 Gas
Out	2" 1/2 Gas
Working Pressure	1,5-8 bar
Standard Temperature Range	-40 °C ; +100 °C
High Range Temparature	-20 °C ; +200 °C
Kν	114 m^3/h
Weight	3.28 kg
Protection Level	IP65



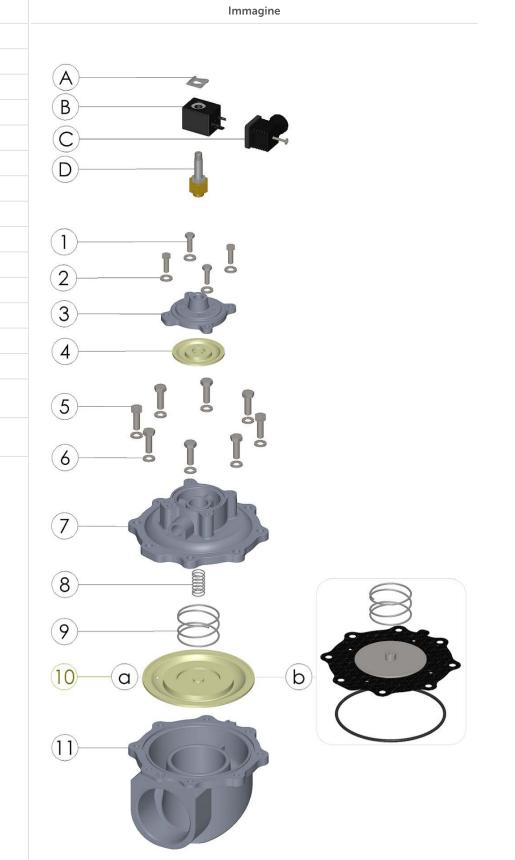
### VALVE TECHNICAL FEATURES

Features		Values
Air quality classes ( ISO 8573-1)	For Solid	2
	For Water with T > +3°C	4
	For Water with -20°C < T < +3°C	3
	For Water with -40°C < T < -20°C	2
	For Oil	1

# Ellautel

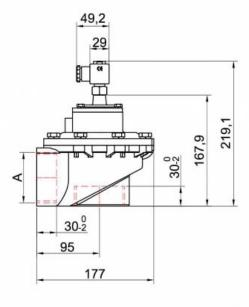
### PARTS LIST

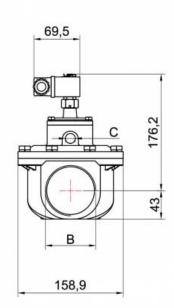
No.	Description	Material
А	Clip	CS Galvanized
В	Coil	PA
С	Connector	PA + NBR
D	Pilot	SS + Brass
1	Screw M6	SS
2	Washer	SS
3	Cover 3/4"	Die Cast Alu
4	Diaphragm 3/4"	ТРЕ
5	Screw M8	SS
6	Washer	SS
7	Cover 2" 1/2	Die Cast Alu
8	Spring	SS
9	Spring	Spring
11	Body 2" Screw	Die Cast Alu
10a	STD Diaphragm 2"1/2	TPE
10b	HT Diaphragm 2" 1/2Kit	VITON+PTFE

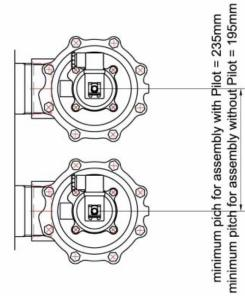




### **DIMENSIONAL LAYOUT**







### HOLES CHARACTERISTICS

HOLES	STANDARD	OPTIONAL
A	2 1/2" G (ISO 228/1)	
в	2 1/2" G (ISO 228/1)	-
с	3/8" G (ISO 228/1)	*

## Ellautel

