

Position Transducers Pivot head Mounting potentiometric up to 300 mm, IP67

Series TX2



## Special features

- compact dimensions Ø 16 mm
- protection class IP67
- easy to assemble via lowbacklash pivot heads with a large angle of freedom (up to ±12,5°)
- very long life (depending on application) up to 50 million movements
- resolution better than 0.01 mm
- outstanding linearity up to ±0.05 %
- suitable for harsh environmental conditions (humidity, oil, dust)
- cable or plug connection optional

High protection class and very compact dimensions characterize this inexpensive transducer.

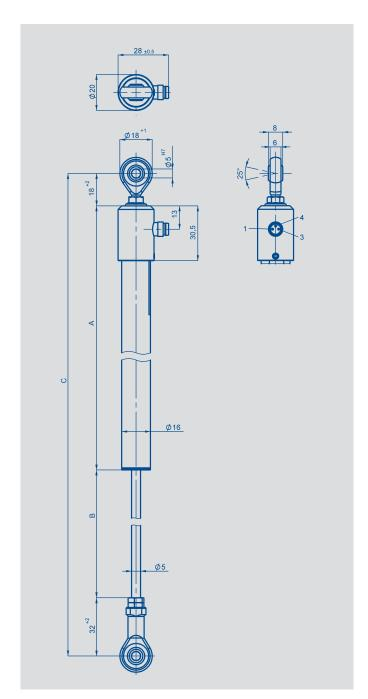
The heavy-duty design with metal flanges and double sealed actuating rod offers many fields of applications also under adverse conditions like e.g. dirt, dust and humidity.

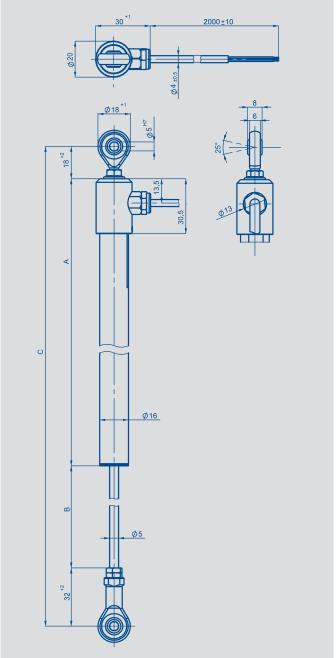
Due to the user-friendly pivot heads this sensor is recommended especially for mobile applications.

The electrical connection can be made via a radial plug connector or a radial cable.

Transducers with and without restoring spring and mounting clamp, central thread or flange plates see separate data sheets TEX.

Description			
Housing	aluminium, anodized		
Mounting	see drawing		
Actuating rod	stainless steel, (1.4305), rotatable		
Bearings	sintered bronze bush		
Resistance element	conductive plastic		
Wiper assembly	precious metal multi-finger wiper		
Electrical connections	3-pin round connector M8x1 4-wire PUR-cable, 4x0.14 mm <sup>2</sup> , shielded, 2 m length		





Type designations	TX2 0025	TX2 0050	TX2 0075	TX2 0100	TX2 0150	TX2 0200	TX2 0250	TX2 0300	
Electrical Data									
Defined electrical range	25	50	75	100	150	200	250	300	mm
Electrical range	27	52	77	102	155	205	255	305	mm
Nominal resistance	1	2	3	4	6	8	10	12	kΩ
Resistance tolerance	20								±%
Independent linearity	0.2	0.1	0.1	0.1	0.05	0.05	0.05	0.05	±%
Repeatability	0.01								mm
Recommended operating wiper current	≤ 1								μА
Max. wiper current in case of mulfunction	10								mA
Max. permissible applied voltage	42								V
Effective temperature coefficient of the output-to-applied voltage ration	typical 5								ppm/K
Insulation resistance (500 VDC)	≥10								ΜΩ
Dielectric strength (500 VAC, 50 Hz)	≤100								μΑ
Mechanical Data									
Body length (dimension A)	86	111	136	161	224	274	324	374	±2 mm
Mechanical stroke (dimension B)	30	55	80	105	158	208	258	308	±2 mm
Min. distance between pivot heads, nominal (dimension C)	136	161	186	211	274	324	374	424	mm
Weight approx. with connector (101) with cable (202)	100 120	110 156	120 160	130 177	150 190	163 225	190 250	205 270	g g
Operating force horizontal vertical	< 5 (at R	T 20° C)							N
Tearing force	< 5 (at RT 20° C) max. 15 (*)							N	
Environmental Data		\ /							
Temperature range	-40 +8	5 connector /	-20+100 c	able					°C
Operating humidity range	-40+85 connector / -20+100 cable 0 95 (no condensation)							% R.H.	
Vibration	5 30 (in Condensation)  52000  A <sub>max</sub> = 0.75  a <sub>max</sub> = 20							Hz mm g	
Shock	50 6								g ms
Life	> 50 x 10 <sup>6</sup> typ.							movements	
Operating speed	5							m/s max.	
Protection class	IP67 DIN EN 60529 (use connector with IP67 or higher) The protection class IP67 was determined at new condition under the following terms (DIN EN 60529): 1 m water depth, duration 0.5 h Abrasion of rod sealing depends on application and cycles. Please pay attention to the instruction manual before starting up.								

<sup>\*)</sup> Depending on the environmental temperature and standstill time, the necessary force for the initial operating of the push rod can increase.

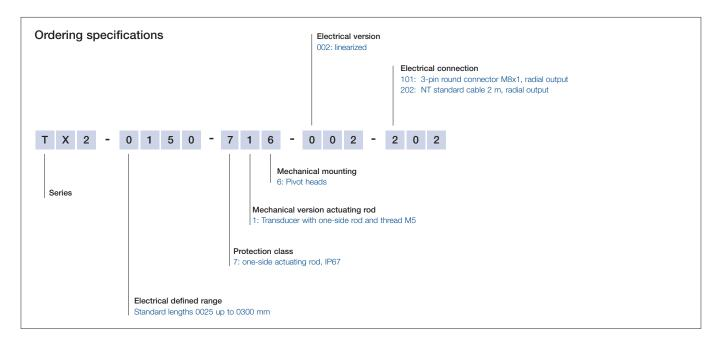
Novotechnik Messwertaufnehmer OHG

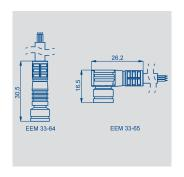
Postfach 4220 73745 Ostfildern (Ruit) Horbstraße 12 73760 Ostfildern (Ruit)

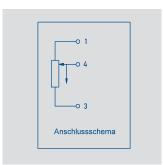
Tel. +49 711 44 89-0 Fax +49 711 44 89-118 info@novotechnik.de www.novotechnik.de



© 02/2014 Subject to changes. Printed in Germany.







Output connector Code 101	Cable Code 202	Connector with cable EEM 33-64 / -66 / -68 / -65 / - 67 / -69
PIN 1	BN brown	BN brown
PIN 4	WH white	BK black
PIN 3	GN green	BU blue

## Optional accessories

PUR-cable with 3-pin female connector M8x1, 3x0.34 mm<sup>2</sup>, IP67, unshielded

2 m length, EEM-33-64. P/N 005617 5 m length, EEM-33-66, P/N 005619 10 m length, EEM-33-68, P/N 005643.

PUR-cable with 3-pin angled female connector M8x1, 3x0.34 mm<sup>2</sup>, IP67, unshielded 2 m length, EEM-33-65. P/N 005618 5 m length, EEM-33-67, P/N 005620 10 m length, EEM-33-69, P/N 005644. Other cable on request.

Process-controlled indicators MAP... with display, Signal conditioner MUP.../MUK... for current supply 24 V and standardized output signals.



## Important

All values specified in this data sheet for linearity, lifetime and temperature coefficient are only valid for a sensor used as a voltage divider with virtually no load applied to the wiper ( $l_e \le 1~\mu A$ ).