## DITTEL



# **Product overview**

Balancing systems
Sensors
Electronics
Condition Monitoring





Using DITTEL systems and components for monitoring and controlling grinding applications and dressing processes the efficiency and safety of your grinding and combi machines will increase.

The DITTEL systems are suitable for surface grinding, cylindrical surface grinding, internal circular grinding, goar grinding or tool grinding machines – whether grinding steel, ceramic or glass workpieces. Monitoring processes are essential when using CBN and diamond grinding wheels.

When DITTEL was founded in 1959, it was involved with the development and series production of avionics. The company is now active in the fields of measuring technologies, airbone transceivers and power electronics.

We provide our customers with individual advice in order to make their businesses more successful, covering topics from planning to training.

We also pick up trends in our customers' markets and, in turn, develop new products in close co-operation with our customers. And ultimately, our network of highly effective alliances, industrial partners, university and research facilities, working groups and industrial associations, all serve to benefit you, the customer.

Twelve agencies around the world are present to respond the demand of our customers.

Since the beginning DITTEL stands for precision, quality and reliability.

## **Electromechanical balancing**

DITTEL balancing systems are based on a highly precise mechanical balancing head and a well-established balancing strategy. The use of DITTEL balancing systems ensure that imbalances are detected early and dealt with in time. This in turn provides our customers with a constantly high level of workpiece quality and long machine and tool life.

The mechanical balancing system for the detection, counterbalancing and compensation of imbalances consists of a balancing head, a highly precise acceleration pick-up, a revolution counter and the M6000 electronic module from the DS6000 (Dittel System 6000). Depending on the design of the balancing head it is possible to integrate an Acoustic Emission sensor (see table). So the extension of the system by an Acoustic Emission Module AE6000 due to modular design is easily made. This further optimizes the overall performance.

#### **DITTEL offers:**

- External balancing heads
- Built-in balancing heads
- 2-plane balancing heads
- Hydro-balancing systems (also page 6)



#### **Built-in balancing heads:**

#### **Applications:**

For all grinding machines with a frontal spindleboring

#### Advantages:

- Balancing head in the centre of imbalance
- RPMs up to 20,000 1/min
- Minimum interference
- No maintenance
- AE sensor can be integrated
- Non-contact power transmission



#### External balancing heads:

#### **Applications:**

For all grinding machines without automatic quick change

#### Advantages:

- Suitable for retrofitting
- RPMs up to 10,000 1/min
- Easy to assemble
- Compact design
- No maintenance
- AE sensor can be integrated
- Non-contact power transmission
- Alternatively with attached transmitter



#### 2-plane balancing heads:

#### **Applications:**

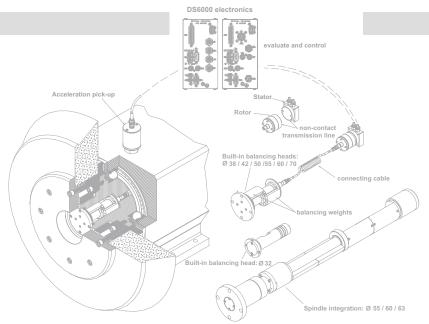
For all grinding machines with frontal spindleboring

#### Advantages:

- 2-plane balancing head in the centre of imbalance
- RPMs up to 10,000 1/min
- particularly suited to wide grinding wheels or 2 wheels on one spindle
- Compact design
- No maintenance
- AE sensor can be integrated
- Non-contact power transmission

DITTEL's electromechanical balancing heads can be mounted either in or, using customer designed flanges, on the end of the grinding spindle. The balancing heads are compact, cover a wide range of balancing capacities and are suitable for high RPMs. Signals and power are transmitted without physical contact, eliminating the need for virtually all system maintenance.

Acoustic emission sensors can be integrated into the balancing head, significantly increasing the range of functions - and the benefits to the customer.





Model of a 2-plane balancing system with two acceleration pick-ups, DS6000 modules and PC6000 Remote control

Types	Outer Ø [mm]	Install. Length without flange [mm]	Capacity max. [cmg]	Max. rev., [min –1]	AE sensor possible	Neutral position position position position
External	80	77	800	10.000		-
					=	=
	102 122	77 77	2.500 5.000	5.500 4.000	-	-
	80	120	800	8.000	-	-
External with attached transmitter		-			-	-
	102	120	2.500	5.500	-	-
	122	120	5.000	4.000	-	-
Built in	38 f7	115	180	20.000	=	
		115	200	20.000		
		135	400	16.000		
	42 f7	115	500	15.000	-	
		135	640	13.500	=	
		225	1.000	10.500		
	50 f7	115	1.100	10.000		
		135	1.300	9.500		
		225	2.200	8.000		
	55 f7	115	1.500	8.500		
		225	3.000	6.500	=	
	60 f7	115	2.000	7.500		
		224	4.200	3.000		
	70 f7	115	3.300	6.000		
	70/71 f7	224	7.000	3.300		
	80/81 f7	224	8.000	2.000		
Built in torque free	28 f7	95	50	20.000		
	32 f7	110	50	20.000		
		115	105	19.000		
		135	135	18.500		
	38 f7	115	140	11.500		
	42 f7	115	180	10.500		
	50 f7	115	320	10.000		
	60 f7	115	440	10.000		
		135	1.000	9.000		
Built in long	55 f7	350	2.000	4.000		
		410	3.000	4.000		
		470	4.000	4.000	-	
	60 f7	350	2.500	4.000	_	
		410	3.800	3.500		
		470	5.000	3.500		
	63 f7	350	3.100	4.000	-	-
		410	4.600	3.500	-	
					_	-
Duittin Inna	60 f7	470	6.000	3.500	-	-
Built in long		410	900	4.500	-	-
torque free		410	3.200	3.000		

Upper capacity on requiry

## **Hydro-balancing**

The hydro-balancing system can be used on any grinding machine. The imbalance is compensated for by injecting coolant or oil in 3 or 4 balancing chambers, which are integrated into a balancing container or directly into the grinding wheel flange.

The balancing container can be delivered in various designs depending on the specifications of customers' machines. This makes it very easy to retrofit the system on older machines which did not have any integrated automatic balancing system till now.



#### **Installation options:**

- Balancing container mounted before grinding wheel, nozzle unit mounted in protective cover
- Balancing container mounted behind the grinding wheel, nozzle unit mounted on spindle housing
- Balancing chambers integrated into grinding wheel flange, nozzle unit mounted on wheel housing or protective cover

#### **Applications:**

- For all grinding machines with automatic grinding wheel change
- For spindles where a centrically balancing head cannot be mounted

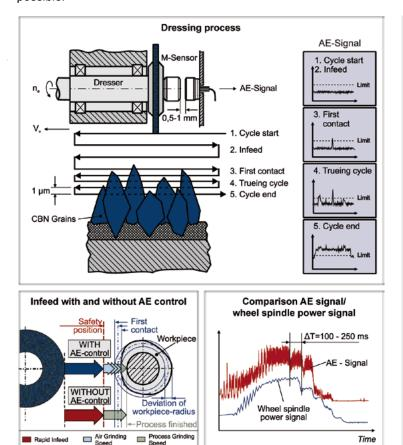
#### Advantages:

- Easy to retrofit
- Flexible design
- RPMs up to 30,000 1/min

## **Acoustic Emission (AE)**

When removing material from workpiece (e.g. during grinding), a noise acoustic emission is generated in the machine elements that are involved in the process – an emission that consists of measurable frequencies mainly in the ultrasonic range. These frequencies are detected by DITTEL's AE sensors and rapidly analyzed, assessed and visualized by the diagnosis and monitoring systems to determine the current state of workpiece quality, tool wear and the machine itself. Whether a machine breaks down or stays in operation depends to a great extent on knowing about the faults that can arise. The sensors used by the system must therefore meet very high standards. DITTEL offers a wide variety of highly sensitive static or rotating AE sensors (with non-contact signal transmission) that can detect even the slightest signal deviation, enabling you to tap into the full production technology potential of your machine tools and to systematically reduce process costs.

The outstanding signal-to-noise ratio of DITTEL's AE sensors ensures that your processes are as stable as possible.



#### **Potential uses**

#### Collision monitoring (Crash Control)

Tool collision is detected as quickly as possible, helping to avoid or minimize further damage to the machine.

#### First detection

By evaluating the AE signal, it is possible to detect the tool or workpiece first contact position to the micrometer, thus reducing non-productive "air grinding" time.

#### **Process visualization**

When the process is visualized on the display, the process technologists are in a position to make conclusions about the course of the process, to observe it and carry out process and error analyses.

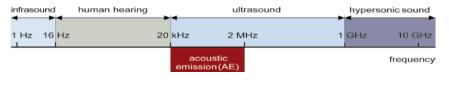
#### **Process optimization**

Via powerful software and analyze tools you can optimize your processes and minimize processing time while maintaining the same level of quality.

#### **Acoustic Emission:**

The cutting process also generates vibrations at the point of contact between the tool and the workpiece. These vibrations manifest themselves as sound. The sound waves consist of and transport kinetic energy that changes the stress in the material and, in turn, leads to short-term plastic deformations, shifting and displacements in the nanometer range. The dynamic displacements generate high-frequency vibrations known as acoustic emissions (AE) that can be detected beyond the point of direct contact between tool and workpiece with the aid of the piezo effect, and are measured as changes in electrical potential.

The acoustic emissions (also known as structural noise, depending on the medium in which they are disseminated) are inaudible, ultrasound signals. The electrical signals measured in this way consist of characteristic frequencies and sound amplitudes that are specific to the cutting operations and can therefore be used to monitor the process.



#### Static sensors



#### Types:

- S sensor
- Mini-S sensor
- SF sensor
- Magnetic sensor
- Mini magnetic sensor
- Micro-S sensor

#### Applications for example:

Stationary dressing tools:

- Single point diamond
- Blade type diamond

#### Appropriate sensor position:

- On the workpiece headstock
- On the tailstock
- On the machine's headstock

#### **Additional functions:**

Monitoring of dressing and grinding processes

#### **Customer benefits:**

- Easy to assemble
- High signal quality







#### AE fluid sensor:

DITTEL's newly developed AE fluid sensor is the latest addition to the company's range of AE sensors for grinding process optimization. The acoustic emission is transmitted in the opposite direction to the flow of liquid from the machine's coolant system (either grinding oil or cooling emulsion). By electrically and acoustically isolating the AE fluid sensor from the machine tool, DITTEL has managed to suppress the machine's background noise.

#### **Brief description:**

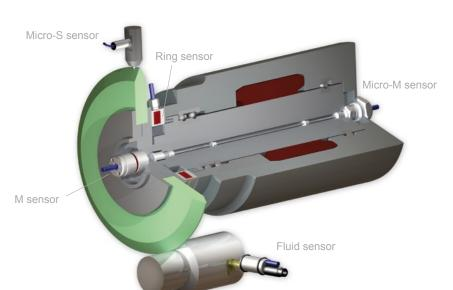
Dressing and process monitoring while grinding rotating and static surfaces.

#### Signal transmission:

- From the workpiece
- From the tool
- From the workpiece headstock
- From the workpiece holder

#### **Customer benefits:**

- Easy to assemble
- Suitable for retrofitting
- Unsusceptible to the electromagnetic interference generated by the machine itself
- Connects all DITTEL AE evaluation systems without additional preamplifier





AE signals arising during dressing detected via AE fluid sensor

## Rotating sensors











#### M- and Mini-M sensors:

#### Applications for example:

Dressing rotating dressing tools:

- Form roller
- Profile roller

#### Sensor position:

- On the grinding wheel spindle
- On the grinding wheel flange

#### **Additional functions:**

Monitoring of dressing and grinding processes

#### **Customer benefits:**

- Simple to assemble
- Measurements on the rotating shaft provide optimal signalto-noise ratio

#### Micro-M sensors:

#### Applications for example:

Dressing rotating dressing tools:

- Form roller
- Profile roller

#### Sensor position:

- In the wheel spindle
- In the dresser spindle

#### Additional functions:

Monitoring of dressing and grinding processes

#### **Customer benefits:**

Proximity to process and large signal recording area provide high 

Direct contact to dressing or signal quality

#### Ring sensors:

#### Applications for example:

Dressing rotating dressing tools:

- Form roller
- Profile roller

#### Sensor position:

- On the chuck
- On the grinding wheel spindle
- On the grinding wheel flange

#### Additional functions:

Monitoring of dressing and grinding processes

#### **Customer benefits:**

grinding tool ensures highest signal quality

#### High-speed R sensor:

The newly developed high-speed R sensor can detect acoustic emissions in close proximity to the grinding process. In order to better isolate the sensor from sources of interference, e.g. bearings, DITTEL has integrated its AE sensors into the fastening nut of the grinding mandrel. The flow of cooling lubricant through the grinding mandrel has hardly any effect on signal quality. The high-speed R sensor, with an external diameter of 30 mm, can be operated at a maximum rotational speed of 100,000 1/min in combination with DITTEL's evaluation electronics.

#### Applications for example:

- Internal grinding
- Dressing

#### Sensor position:

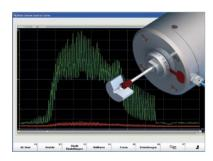
Integration in the grinding tool coupling nut

#### **Additional functions:**

- Monitoring of dressing and grinding processes
- Grinding tool attachement

#### **Customer benefits:**

- Easy to assemble
- Direct contact to dressing or grinding tool ensures highest signal quality
- Easy to retrofit



AE signals arising during internal cylindrical grinding detected via high-speed ring sensor

Types	Dimensions [mm]	Thread/ Fastenings	Non-contact signal transm.	Active preampli- fication possible
S sensor	ø 21 x 24.5	M 6		
Mini-S sensor	ø 15 x 23	M 4		
SF-Sensor	45 x 30 x 17	2 x M 5		
Magnet sensor	ø 40 x 40	magnet		
Mini magnet sensor	ø 21 x 34.5	magnet		
Fluid sensor	ø 15 x 30	mounting bracket		
Mini-M sensor	ø 14 x 9.6	M 4	-	
Mini-M reciever	ø 20 x 14		-	
M sensor	ø 21 x 14.2	M 6	-	
M reciever	ø 21 x 18		•	
Ringsensor	customer specific	customer specific	-	
Ringreciever	customer specific	customer specific		
High-speed R sensor	customer specific	customer specific	-	
Micro-M sensor	customer specific	customer specific	-	
Micro-M reciever	customer specific	customer specific	-	•

## Dittel-System 6000

The DS6000 (Dittel-System 6000) represents a completely new generation of process monitoring and balancing electronics equipment, which acts as an interface between the automation systems and the sensors and/or balancing components, incorporating parameter initialisation, signal processing and signal evaluation.



The DS6000 product family has a modular design, which can be added to and combined with each other. This innovative concept is highly flexible in terms of its ability to meet customer requirements, provides the user with an increased range of features and is very easy to operate.

The DSCC Software (DITTEL System Control Center) was developed for Windows-based automation systems like Siemens SINUMERIK, Heidenhain, Fanuc or Bosch-Rexroth and PCs. The communication between modules and automation systems is made via a static interface, PROFIBUS and RS232 or Ethernet. All modules, their controls and the relevant measurement signals can be displayed on the machine monitor, giving the operator a comprehensive overview of all functions and information. All the data needed for time-saving series commissioning can be saved in an XML file and transfered to other machine controls. This also makes it easy to restore the factory settings.

Our systems can also be operated independently of automation systems using the RC6000 or PC6000 remote controls of DITTEL.

The intelligent use of visualisation provides the user with sufficient information to make full use of the available manufacturing potential and, ultimately, to significantly reduce process costs.

#### The Dittel-System 6000 includes the electronic modules:

■ M6000 Electromechanical balancing control

■ P6000 Pre-balancing

H6000 Hydro-balancing control
 AE6000 basic Process Monitoring basic
 AE6000 AE process control
 DM6000 Process control

■ S6000 Acoustic-Emission System

#### Software:

- Easy to integrate into open Windows-based automation systems
- Easy to integrate software from additional systems
- Freely programmable, Windows-based user surface
- Seamless integration into customer applications via programme interface/ActiveX control elements
- Standard software and operating concept for all DS6000 systems
- Comfortable user guide/prompting
- Intuitive handling
- Integrated online help

- Significant reduction of set-up time
- Complete data protection
- Easily restored to default conditions on servicing
- Optional: Additional equipment functions
- Optional: customer specific software modifications/applications
- Languages: German, English, French, Italian, Spanish,
   Czech (upgradeable)

#### Communication interfaces:

- RS232 or Ethernet interface (alternatively: USB with adapter) to connect Automation System
- Profibus (Profibus connection significantly reduces wiring 9-pole D-SUB)
- Control signal inputs/outputs via static interface and/or via Profibus
- Static interface: 25-pole D-SUB
- All digital inputs/outputs via optocoupler

#### Standard cables for all DS6000 products:

- PUR jacket: coolant resistant
- Fully shielded
- Suitable for use with drag chains
- Certified according to UL AWM 20963 80°C 30 V E63216 and CSA AWM I/ II A/B 90°C 30V FT1 LL46064



The **DSCC Software (DITTEL System Control Center)** was developed for Windows-based automation systems like Siemens SINUMERIK, Heidenhain, Fanuc or Bosch-Rexroth and PCs.

## M6000

#### **Electromechanical balancing control**

The M6000 electromechanical balancing control electronics have been developed especially for use in precision machine tools. The M6000 measures the quantity and position of any grinding wheel imbalance. Compensation is performed during grinding breaks using electromechanically adjusted balancing weights - with high precision, contact free and at operating RPMs.

#### **Basic functions:**

- Fully automated grinding wheel balancing
- Profibus and static interface to machine controls
- Compatible with previous M5000
- Improved balancing strategy
- Series set-up of multiple modules with all parameters
- "Open architecture" i.e. updates, software specific to customer and new functions can be integrated flexibly

#### **Additional functions:**

- Single plane and two plane field balancing
- Two plane automatic balancing
- Presentation of grinding spindle's frequency spectrum

#### **Customer benefits:**

- Optimization of workpiece quality
- Prolonged operating life of individual machine components (spindle, grinding wheel etc.)
- Grinding machine is more cost efficient

#### P6000

Pre-balancing

# During "pre-balancing", the unbalance is measured while the machine is running and compensated by shifting correction weights or by adding defined weights to the wheel clamping flange. The spindle is balanced in one plane or two planes, depending on the application.

**Spread angle method:** unbalance is compensated by shifting two equally heavy weights (sliding blocks) to the calculated positions.

**Fixed position method:** unbalance is compensated by adding defined weights (e.g. screws) at specific positions.

#### **Basic functions:**

- Profibus and static interface to machine monitoring system
- Series start-up of several modules for all parameters
- "Open system architecture"
- Intelligent graphical user prompting
- Continuous unbalance monitoring with 2 limits per measurement channel
- RPM monitoring with 1 limit per proximity switch
- RPM input from rotary encoder

#### **Additional functions:**

Integration into customer applications possible.

#### **Customer benefits:**

- System developed specifically for use in precision tool machines
- Size and locations of unbalance are determined while the machine tool is running at operation speed.
- Balanced grinding wheels, tool holders and spindles generate better surface accuracies.

## H6000

#### **Hydro-balancing control**

The H6000 hydro-balancing control electronics have been developed especially for use in precision grinding machines not equipped with a balancing system at the centre of the grinding spindle. The H6000 continuously measures the size and position of any grinding wheel imbalance during breaks in the grinding process and calculates the size and position of the compensation weight. Cooling lubricant is then injected into one of the chambers of the balancing container - with high precision, contact free, fully automated and at operating RPMs.

#### **Basic functions:**

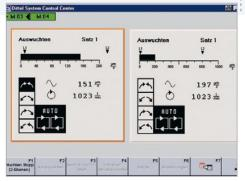
- Grinding wheel balancing is fully automated: coolant is injected into a three or four chamber balancing container
- Profibus and static interface to machine controls
- Compatible with previous HBA4000
- Improved balancing strategy
- Series set-up of multiple modules with all parameters
- "Open architecture" i.e. updates, software specific to customer and new functions can be integrated flexibly

#### **Additional functions:**

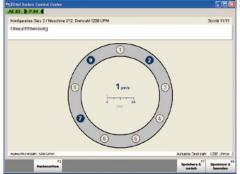
- Field balancing
- Presentation of grinding spindle's frequency spectrum

#### **Customer benefits:**

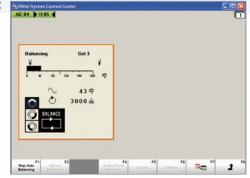
- Optimization of workpiece quality
- Prolonged operating life of individual machine components (spindle, grinding wheel etc.)
- Grinding machine is more cost efficient



M6000 Two plane automatic balancing



P6001



H6000

#### **AE6000**

#### **AE** process control

Automated grinding or dressing processes must run safely and stably, and produce a consistent level of workpiece quality. Process monitoring on the basis of highly sensitive acoustic emission sensors combined with the AE6000 evalution unit is the ideal solution to improving process stability. This system can be used to reduce air grinding time, to detect first contact, to detect the first cut during touch dressing, dressing monitoring, grinding process monitoring and wheel damage or collision monitoring.

#### **Basic functions:**

- Compatible with previous AE4000/AE4100
- Profibus and static interface to machine controls
- "Passive" and "active" AE sensors and voltage sensors can be connected
- Auto setup function
- Series setup of multiple modules with all parameters
- "Open architecture" i.e. updates, software specific to customer and new functions can be integrated flexibly

#### **Additional functions:**

Envelope function

#### **Customer benefits:**

 Optimization of grinding and dressing process, improving workpiece quality and making the grinding machine more cost efficient

#### **DM6000**

#### **Process control**

The DM6000 process monitoring module enables you to evaluate sensor-based and internal control data.

The increased demands placed on the grinding process over the past few years have led to the introduction of new technologies. In order to make full use of a machine's reserves at in-creasingly high cutting speeds, one must use the appropriate sensors to detect threshold values during the grinding and dressing processes. Should the measured data exceed the tolerances, corrective action can be taken before the process degenerates without intervention on the part of the machine operator.

Internal control data, e.g. torque, is transferred via Profibus to the module where monitoring takes place. The data set for each monitoring strategy can be flexibly allocated to a signal source. AE/Crash, the voltage input and Profibus inputs are treated equally and can be used for envelope monitoring. When using digital drives, even sensorless process monitoring is possible with the aid of internal control data.

Feedback to the controls is made via Profibus or static interface.

#### Special features:

- Evaluation of user-defined 4-byte signals via Profibus
- Also available in combination with the SINUMERIK Profibus tool and process monitoring
- Unrestricted allocation of 10 limits to signal sources

#### AE6000 Basic

#### **AE - Process Monitoring System**

Consistent high quality, automation, increased productivity reduction of downtimes – these are the demands of the machine tool industry for production processes. During grinding or dressing sequences, it is consistent workpiece quality. Even when the cycle is optimized a completely safe and trouble free run cannot be guaranteed, thus the need to monitor the process becomes essential.

The acoustic emission (AE) signal is an ideal and safe criterion for such an evaluation.

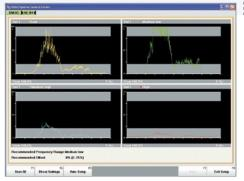
The operation of AE6000 basic is very simple and fully automatic, controlled by the machine control.

#### **Basic functions:**

- Process monitoring with analog AE-Signal
- Passive and Active Sensors possible
- Signal will be displayed on a 10-element LED bar graph at the unit
- 9 pol. hardware interface connection to machine control
- Digital outputs are optically isolated

#### **Customer benefits:**

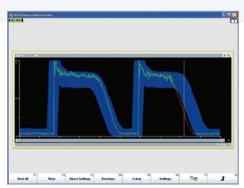
Fully automatically system for process monitoring as well as touch signal, touch dressing control and reduction of air grinding time.



AE6000 Auto setup



DM6000 Evaluation real power



AE6000 Envelope

#### **RC6000**

#### **Remote Control**

The RC6000 remote control is an accessory for the DS6000 series. This external unit is required for systems without e.g. PC based automation systems, where the DS6000 module can not be operated and visualised via the Windows user interface.

#### **Basic functions:**

- RS232 interface to base unit
- Monochrome LCD monitor



#### **PC6000**

#### **Remote Control**

The PC6000 external control unit is an additional extra for the DS6000 generation of basic modules. The PC6000 is needed if there are no Windows based controls and interfaces through which to control and visualize the DS6000 module.

The PC6000 can visualize several modules at one time, as well as the pre-balancing, spectrum and envelope functions.

#### **Basic functions:**

- RS232 interface to basic device
- Color sensor monitor (touch screen)



#### S6000

#### **Acoustic-Emission System**

For the automation of grinding- or dressing sequences it is more and more important to optimize the process and safe workpiece quality. The acoustic emission (AE) signal is an ideal and safe quality of criterion for evaluation.

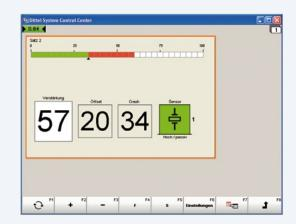
The AE-Signal of the S6000 will be visualizes over optical LED's over the WINDOWS based machine.

#### **Basic functions:**

- Passive and Active Sensors possible
- Signal will be displayed on a LED's on the machine control screen
- Profibus and static interface to machine control.
- Could be visualized via RS232 or Ethernet on the machine control

#### **Customer benefits:**

WINDOWS based unit with LED's for shortening the air grinding time, touch dressing control and for the process control.



#### **SENSITRON 6**

#### AE evaluation electronics

The Sensitron6 is a new type of AE evaluation electronics that can help to monitor and stabilize complex grinding processes. The high performance grinding process monitoring and control electronics are easy to integrate into the machine controls where they evaluate the signals detected by the highly sensitive AE sensors. The Sensitron6 reliably detects the initial contact between the grinding tool and workpiece, detects spark-up and automatically changes the feed rates in order to reduce air grinding time without loss of quality. An integrated crash monitoring function within the working space is a useful security measure that can minimize the costs arising due to collisions. One can select the sensors and operate the evaluation electronics either manually via push buttons or fully automatically via the machine controls. The AE signal is displayed on a LED bar graph (with 30 graduations).

#### **Basic functions:**

- Static interface (digital I/O's) to machine control
- Evaluation of the filtered AE signal
- Crash function
- Up to 2 AE sensors can be connected

#### **Customer benefits:**

 Optimization of grinding and dressing process, improving workpiece quality and making the grinding machine more cost efficient



#### Serie M 5100 M / M 5100 MA

The M5100MA combines the monitoring and control electronics needed for electromechanical balancing and the evaluation of data generated by highly senitive acoustic emission sensors, in order to optimize grinding and dressing processes. The device is controlled via the menu displayed on an illuminated, monochrome LCD monitor.



#### **Basic functions:**

- Fully automatic grinding wheel balancing
- Static interface (digital I/O's) to machine controls
- Field balancing
- Presentation of grinding spindle's frequency spectrum
- Four AE sensors and a voltage sensor can be conntected

#### **Additional functions:**

- Remote control via RS232 interface with PC software for Windows user interface at machine controls.
- Separate remote control (M5000B)

#### **Customer benefits:**

- Prolongs the operating life of individual machine components (spindle, grinding wheel etc.)
- Optimization of grinding and dressing process, improving workpiece quality and making the grinding machine more cost efficient

#### The 5000 series includes:

M5000B Remote ControlM5100M Balancing control

M5100M-2SP Balancing control for 2 spindles
 M5100MA Balancing- and AE Process control

M5100MA-2SP Balancing- and AE Process control for 2 spindles
 M5100ME Balancing- and AE Process control (incl. Envelope)

#### 4000 series

The 4000 series is ideal for visualising and monitoring grinding processes on grinding machines where the machine controls are not equipped with their own monitor. The use of acoustic emission systems enables the user to optimize the grinding and dressing process, to reduce air grinding and to monitor for collisions between grinding wheel and workpiece. The entire 4000 series is menu-controlled (in 5 languages) via the displays on an illuminated, monochrome LCD monitor.

#### The 4000 series includes:

■ AE4100-1 1 channel AE evaluation

■ AE4100-1E 1 channel AE evaluation incl. envelope

■ AE4100-2 2 channel AE evaluation

■ AE4100-1P 1 channel AE evaluation incl. field balancing



#### **AE4100-1E**

The AE4100-1E electronics evaluate the data provided by highly sensitive acoustic emission sensors. The use of this system helps to optimize grinding and dressing processes and reduce the amount of air grinding. The device is controlled via the menu displayed on an illuminated, monochrome LCD monitor. Dynamic thresholds can be evaluated using the additional envelope monitoring module.

An additional envelope module monitors the process dynamically by taking measurements and evaluating the sensor's output voltage over time. Any value that lies above or below the pre-defined envelope sends an error message to the machine controls. One can save up to 31 envelopes and their related parameters.

#### **Basic functions:**

- Static interface (digital I/O`s) to machine control
- Evaluation of filtered AE signal
- Crash function
- Four AE sensors and a voltage/current sensor can be connected
- Languages: German, English, French, Italian, Spanish

#### **Additional functions:**

Remote control via RS232 interface with PC software for Windows user interface at machine controls.
 Not applicable to envelope function


#### **Customer benefits:**

 Optimization of grinding and dressing process, improving workpiece quality and making the grinding machine more cost efficient

## **Spindle Data Logging Unit**

#### Spindle integrated data logger

High performance spindles are among the most important functional components in machine tooling because of their direct influence on precision, productivity and output. The current trend is towards higher revolutions per minute, which increase the potential productivity. This, however, subjects the spindle to extreme loads.



In this situation, our customers need a reliable means of monitoring wear-sensitive components in order to avoid the ultimate cost of repairing damaged spindles. Our spindle data logging unit is integrated into the spindle and reliably records the spindle's history. It consists of an independent monitoring unit capable of monitoring 5 dynamic signals. An alarm signal (recorded with date and time) is activated when predefined limits are exceeded. The data remains stored even when the power is turned off.

Online condition monitoring via a serial interface alerts operators early enough to impending wear-related disturbances for them to plan appropriate maintenance, avoiding spindle damage and the resultant costs of lost production. The records of spindle history enable the spindle manufacturer to determine aspects of spindle behaviour under particular conditions and thus assess warranty claims.

#### Sensors:

- Digital temperature sensors e.g. for bearings, cooling water
- Analog temperature sensors e.g. in the motor winding
- Acceleration sensors e.g. to record vibrations and bearing acoustics
- Revolution counters
- Tool exchange sensors

#### Data evaluation:

- Histograms (frequency distributions)
- Trend functions
- Alarm/warning messages
- Maximum values per shift
- Operating hours counter
- Tool exchange


#### Assembly/Size:

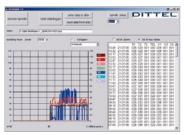
The data logging unit can be mounted onto the back of the spindle or in a separate housing

Diameter: 21 mm


#### Supply voltage and power input:

■ 15 – 30 V; < 3 W











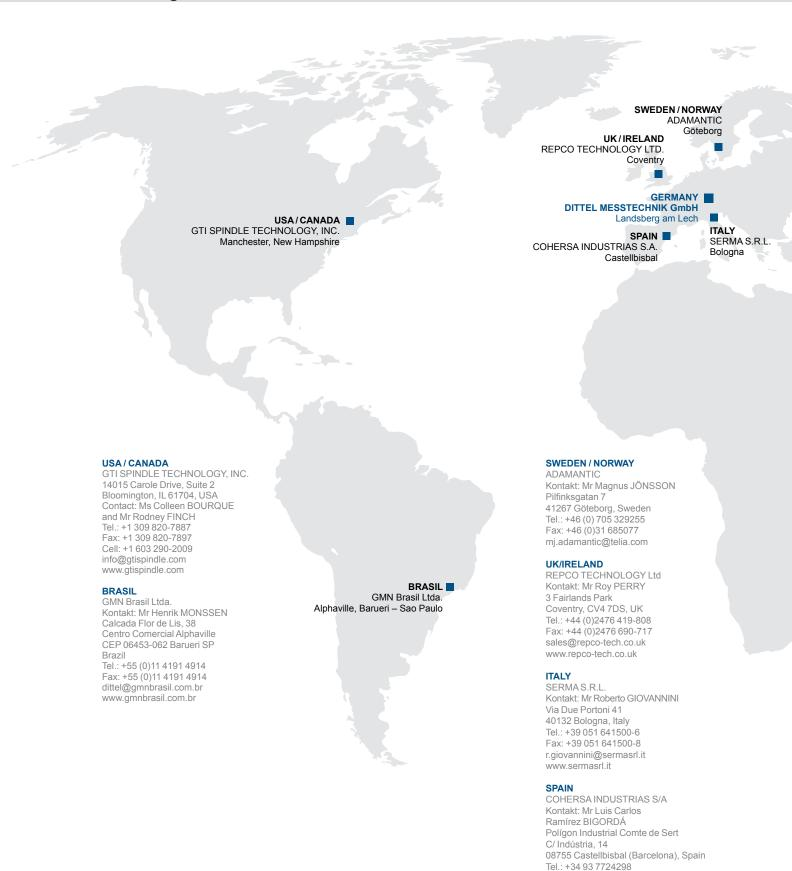
Maximum values over time

Histogram

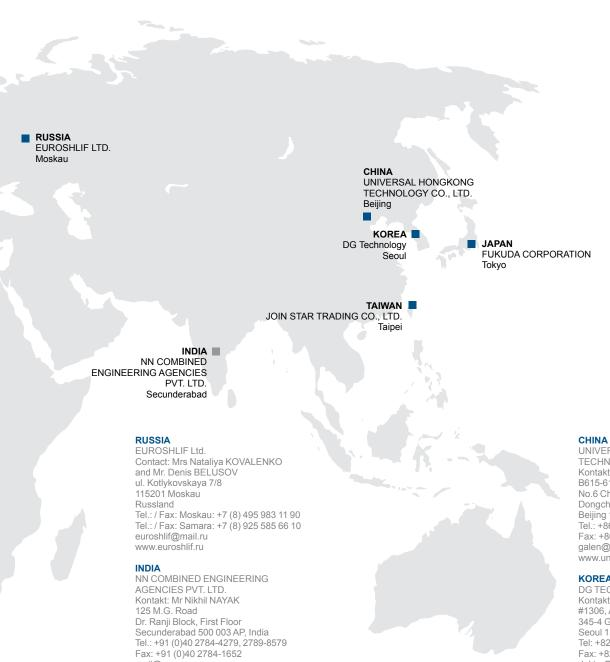
Online mode

Alarms & warnings

## **Our Agencies worldwide**



Fax: +34 93 7724410 lcramirez@cohersa.com www.cohersa.com



mail@nncea.com www.nncea.com

UNIVERSAL HONGKONG TECHNOLOGY. LTD. Kontakt: Mrs Galen GAI B615-619, Capital Group Plaza No.6 Chaoyangmen Beidajie Dongcheng District Beijing 100027, P.R.China Tel.: +86 (0)10 85283377 Fax: +86 (0)10 85282755 galen@universalhkco.com.cn www.universalhkco.com.cn

#### **KOREA**

DG TECHNOLOGY Co., LTD Kontakt: Mr Dae Gen KIM #1306, ACE HI-END TOWER 8 345-4 Gasan-Dong, Geumcheon-Gu Seoul 153-802, Korea Tel: +82 (0) 2 2611 1048 Fax: +82 (0) 2 2611 1059 dgkim@dgte.kr www.dgte.kr

#### **JAPAN**

FUKUDA CORPORATION Kontakt: Mr Tatsuo KOISO 11-2, Akashicho, Chuo-ku Tokyo 104-0044, Japan Tel.: +81 (0)3 5565-6826 Fax: +81 (0)3 5565-6839 koiso@fukudaco.co.jp www.fukudaco.co.jp

**TAIWAN**JOIN STAR TRADING CO., LTD. Kontakt: Mr Ali SUNG No. 1 Lane 550, Chung Chen Road Hsin Tien City, Taipei county, Taiwan R.O.C.

Tel.: +886 (0)2 8867-6366 Fax: +886 (0)2 8867-3236 joinstar@ms13.hinet.net www.join-star.com.tw

## DITTEL



**Dittel Messtechnik GmbH** Erpftinger Straße 36 86899 Landsberg am Lech Germany

Tel.: +49 (0)81 91 3351-0 Fax: +49 (0)81 91 3351-49

info@dittel.com www.dittel.com