- Compact
- Rugged
- Reliable
- Easy operation
- Long-term stability
- Excellent interference resistance
- Metal housing
- High protection class
- Many variants
- Rotatable
- Analogue output
- Password
- MPa, bar, psi

The Pressure Controller combines the functions of a pressure switch, a pressure sensor and a display instrument:

- Pressure display (manometer)
- Switching outputs
- Analogue signal

Simple operation, compact design and high reliability are the most important features of the SCPSD. The Pressure Controller offers excellent technical performance and optimum pressure management. It is ideal for permanent use in industrial applications.

Easy to operate

Parameter setting is carried out via the keys or with a programming module.

High functionality

Every switching output can be set individually:

- Normally closed/normally open contacts
- · On and off switching pressures
- Delay times
- · Hysteresis/window function
- Damping

Intelligent settings which are not possible with a mechanical switch can be achieved with these convenient switch functions. Several switches can be replaced by a single controller.

The analogue output is individually settable

- 0/4...20 mA switchable
- Settable initial pressure
- Settable final pressure







Reliable/safe

Pressure is captured by a measuring cell with long-term stability. Any functional error is monitored and can be processed in accordance with DESINA. Thanks to a password, unauthorized change of parameters is prevented.

Rugged

The housing is made of metal and is resistant to humidity, shock and vibrations. The electronics are protected from reverse polarity, overvoltage and short circuits.

Everything within view

The large illuminated display is readable even from a considerable distance. Pressures are shown in MPa, bar or psi.

Optimum installation possibilities

With its compact design and excellent interference resistance the SCPSD is suitable for installation under critical conditions.

With its directionally settable housing, the display can always be read very easily.

Universal

Many versions are available to suit a wide variety of applications.



SCPSD UK.INDD CM 19.02.15

Everything in view

- Chamfered display
- Digital display
- Large
- Luminescent
- Display
- psi/bar/Mpa
- Actual pressure
- Minimum pressure
- Maximum pressure
- · Switching points

Easy to operate


- · 3 large keys
- · Display of units

Pressure connection

- Stainless steel
- Measuring cell stable long-term
- Wide media tolerance

Rugged

- · Metal housing
- Watertight
- High interference resistance
- Vibration resistant
- Shockproof



Flexible installation



- Internal thread
- External thread

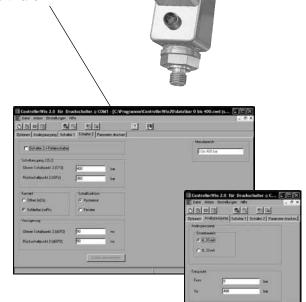


Tube clamp

 Safe mounting with a rugged SCSD-S27 clamp

Programming module

· Can be set with ControllerWIN software







Technical Data

SCPSD	004	010	016	060	100	250	400	600
Pressure range P _n (bar)	-14	-110	-116	060	0100	0250	0400	0600
Overload pressure P _{max} (bar)	10	20	40	120	200	500	800	1200
Burst pressure P _{burst} (bar)	12	25	50	550	800	1200	1700	2200
Measuring element		Ceramic low pressure				DMS thin film high pressure		

·	form X);			
Scanning rate ≥ 5 ms Connecting thread G1/4 BSPP; ED soft seal N (DIN 3852 T2, ED (DIN3852 Torque 35 Nm Parts in contact with media Low pressure:	form X);			
Connecting thread G1/4 BSPP; ED soft seal N (DIN 3852 T2, ED (DIN3852 T) Torque 35 Nm Parts in contact with media Low pressure:	form X);			
ED soft seal N (DIN 3852 T2, ED (DIN3852 Torque 35 Nm Parts in contact with media Low pressure:	form X);			
Parts in contact with media Low pressure:				
	35 Nm			
AL2O3 ceram high pressure:	Low pressure: 1.4404 stainless steel; AL2O3 ceramic; NBR high pressure: stainless steels 1.4404; 1.4542			
Temperature range of medium -20+85 °C	-20+85 °C			
Weight approx. 300 g	approx. 300 g			
Output quantities				
Accuracy ± 0.5 % FS typ	p.; ± 1 % FS max.			
•	± 0.02 % FS/°K typ. (at -20+85 °C) ± 0.03 % FS/°K max.			
Long-term stability ± 0.2 % FS/a	± 0.2 % FS/a			
Repeat accuracy ± 0.25 % FS	± 0.25 % FS			
Switching point accuracy ± 0.5 % FS type	± 0.5 % FS typ.; ± 1 % FS max.			
	± 0.5 % FS typ. ± 1 Digit ± 1 % FS max. ± 1 Digit			
Response speed				
Switching output ≤ 10 ms	≤ 10 ms			
Analogue output ≤ 10 ms	≤ 10 ms			
Electrical connection				
Power supply 1530 VDC n 24 VDC; prote				
with gold-plate appliance inlet DIN EN 17530	M12x1; 4-pole; 5-pole with gold-plated contacts. appliance inlet connector DIN EN 175301-803 form A (formerly DIN43650)			
Short circuit protection yes	yes			
Reverse polarity protection yes	yes			
Overload protection yes	yes			
Current consumption < 100 mA	< 100 mA			

Housing			
	directionally adjustable up to 290°		
Material	pressure die-casting Z 410; painted		
Foil material	polyester		
Display	4-figure 7-segment LED; red; digit height 9 mm		
Protection class	IP67 DIN EN 60529; IP65 with plug-in connector DIN EN 175301-803 form A (formerly DIN43650)		
Environmental conditions			
Environmental temperature range	-20+85 °C		
Storage temperature range	-40+100 °C		
Vibration resistance	20 g; 10500 Hz IEC60068-2-6 ²⁾		
Shock resistance	50 g; 11 ms IEC60068-2-29 ²⁾		
EM compatibility			
Interference emissions	EN 61000-6-3		
Interference resistance	EN 61000-6-2		
Outputs			
Switching outputs	2 MOSFET high side switches (PNP)		
Contact functions	normally open/normally closed; window/hysteresis; freely settable function		
Switching voltage	Power supply - 1.5 VDC		
Switching current max.	0.5 A per switch		
Short circuit current	2.4 A per switch		
Analogue output	0/420 mA; programmable; freely scalable; RL \leq (power supply - 8 V)/ 20 mA (\leq 500 Ω)		

- $^{1)}$ Other sealing materials (FPM, EPDM etc.) on request. $^{2)}$ Does not apply to DIN EN 175301-803 form A (formerly DIN43650) version.

Series SCPSD Connection Designations

SCPSD-xxx-04-x6

1 switching output;

DIN EN 175301-803 form A (formerly DIN43650)

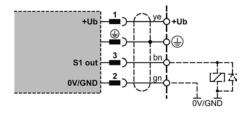
SCPSD-xxx-04-x7

2 switching outputs;

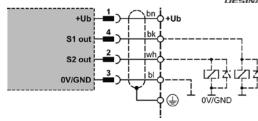
M12x1; 4-pole











SCPSD-xxx-14-x7

1 switching output; 1 analogue output;

M12x1; 4-pole

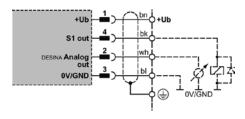




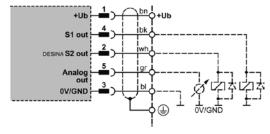
SCPSD-xxx-14-x5

2 switching outputs; 1 analogue output; M12x1; 5-pole









ye = yellow

gn = green

wh = white

gr = grey

bn = brown

bk = black

bl = blue

Measurement range (bar)	Display resolution increment (bar)	Smallest reverse switch value RSP	Greatest switch value SP	Smallest settable difference between SP and RSP (SP-RSP)
-14	0.01	-1	4	0.08
-110	0.01	-1	10	0.05
-116	0.01	-1	16	0.09
060	0.1	0	60	0.3
0100	0.1	0	100	0.6
0250	1	0	250	2
0400	1	0	400	3
0600	1	0	600	3

Pressure range selection

With pressure switches the settable pressure is very relevant.

Because a 400 bar pressure switch shows the same resolution (1 bar) as a 600 bar pressure switch (also 1 bar), a 600 bar pressure switch can be deployed even at a smaller nominal pressure (eg. 315 bar).

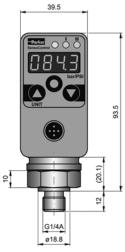
The positive effects of this are the same accuracy with higher safety and fewer product variants.

SCPSD UK.INDD CM 19.02.15



External thread

SCPSD-xxx-x4-1x




High and low pressure DMS/ceramic

Internal thread

SCPSD-xxx-x4-2x

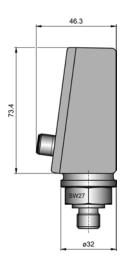


High pressure (from 60 bar) DMS



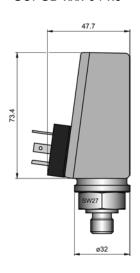
Low pressure (up to 16 bar) Ceramic

M12 plug-in connector SCPSD-xxx-x4-x5



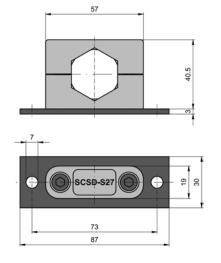
DIN EN 175301-803 form A (formerly DIN43650)

SCPSD-xxx-04-x6



Accessories

Clamp

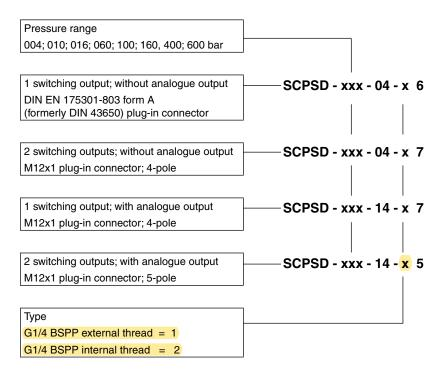






Series SCPSD


SCPSD digital pressure switch



Accessories

SCSD-PRG-KIT PC programming kit SCSD-S27 Fixing clamp SCA-1/4-M22x1.5-ED Reducing adaptor M22x1.5 Reducing adaptor G 1/2 BSPP SCA-1/4-ED-1/2-ED SCA-1/X-EDX-1/X-D Damping adaptor Flange adaptor for mechanical pressure switch SCAF-1/4-40

Connecting cable and separate plugs



Separate plugs

M12 cable socket; straight SCK-145 M12 cable socket; 90° angled SCK-155 DIN EN 175301-803 Form A plug connector SCK-006 (formerly DIN 43650)

Ordering examples

SCPSD-100-04-27

Pressure range 100 bar 2 switching outputs G 1/4 BSPP internal thread M12 plug-in connector



SCPSD-60-14-27

Pressure range 60 bar 1 switching output 1 analogue output G ¼ BSPP internal thread M12 plug-in connector



SCPSD-004-14-17

Pressure range 4 bar 2 switching outputs 1 analogue output G 1/4 BSPP external thread M12 plug-in connector

